

Wallasey Parliamentary Constituency

This is the first bulletin of 2013 produced by Northern Housing Consortium (NHC) providing analysis of housing-related data for the Parliamentary Constituencies in the North of England. The report provides analysis of housing supply and the economy and welfare reforms in the constituency.

We have used the following symbols to indicate your performance against the relevant regional or national statistics.







Housing Supply and the Economy

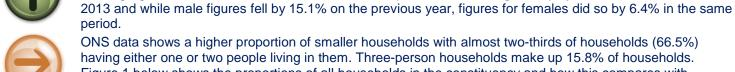
In the final quarter of 2012, there were 60 new dwelling starts and 20 dwelling completions in Wirral LA area. Twenty starts were by the social sector. Dwelling starts have risen from 40 in the previous guarter remained at a similar level to that in the corresponding quarter in 2011.



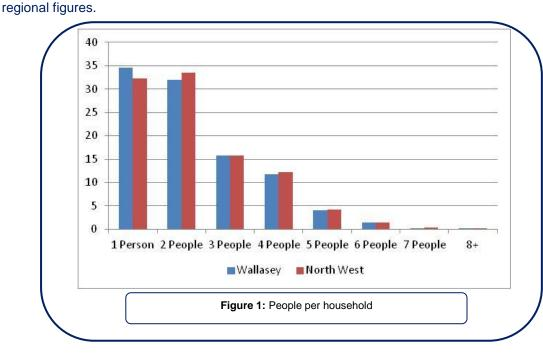
Research by Northern Housing Consortium and Sheffield Hallam University into the contribution housing makes to the economy in the north shows that between local authorities, ALMOs and registered housing providers, £10.3bn worth of output expenditure was made in the North in 2011/12, supported 116,000 jobs and 8,400 new homes were built in the previous year.

Recently released figures show that there are a total of 2,719 unemployed in the constituency (4.9% of the working aged population). This represents a 12.6% decrease on the same point in 2012. Some 7.1% of working-aged males and 2.9% of their female counterparts were claiming unemployment benefits in March





period. ONS data shows a higher proportion of smaller households with almost two-thirds of households (66.5%) having either one or two people living in them. Three-person households make up 15.8% of households. Figure 1 below shows the proportions of all households in the constituency and how this compares with



Welfare



The 2011 Census reports that 29,700 households (75.3%) now under-occupy their home in the constituency. A study by Sheffield Hallam University reported in the <u>Financial Times</u> shows that 4,500 households in Wirral LA area will be affected by the 'bedroom tax' with an estimated £3.3m loss per year.

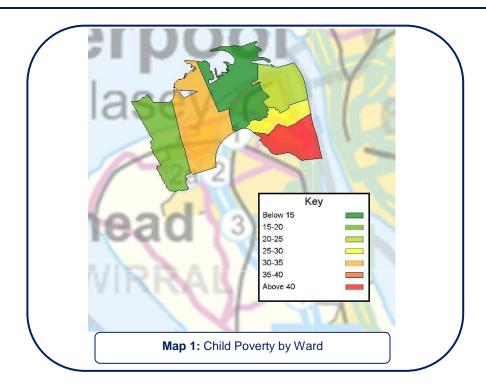


In last year's first edition of the constituency profiles we reported that 9,480 households receiving Housing Benefit in the constituency. In November 2012, there were 9,993 such claimants. This is 25.3% of all households in the constituency and a 5.4% increase on the 9,480 reported last year.



Annual Survey of Hours and Earnings (ASHE) for 2012 shows that in Wallasey, the median weekly pay is \pounds 334.50. This represents a decrease of 0.3% on the previous year. However, while full-time pay has increased by 10.8%, part-time pay has done so by 2.6%.

As well as this overall decrease, Campaign to End Child Poverty 2012 data shows that in Wallasey, 5,706 children live in poverty – 28% of the child population in the constituency. Map 1 shows child poverty by ward and that the worst affected ward is Seacombe (43%).



If you have any queries regarding the content of the APPG briefings, please contact: Barry Turnbull, Policy Services Officer, 0191 5661030 or <u>barry.turnbull@northern-consortium.org.uk</u>