

Redcar Parliamentary Constituency

This is the first bulletin of 2019 produced by Northern Housing Consortium (NHC) providing analysis of housing-related data for the Parliamentary Constituencies in the North of England. The report provides analysis of the housing condition and demography in the constituency.

We have used the following symbols to indicate your performance against the relevant regional or national statistics.







Household size and dwelling stock



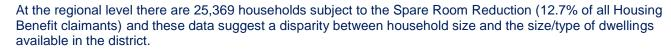
Office of National Statistics (ONS) reports that in 2017 there were 19.0 million families in the UK, a 15% increase from 16.6 million in 1996 and that with 12.9 million families, the married or civil partner couple family remains the most common in 2017, with the cohabiting couple family growing the fastest.

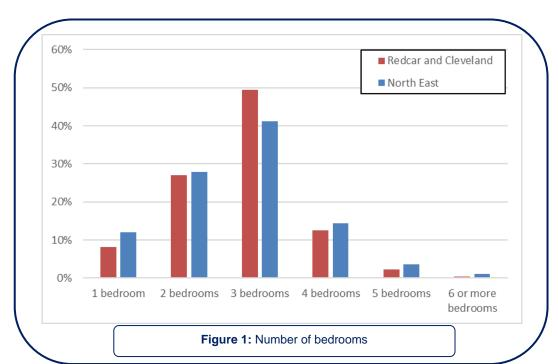


Household size at the national level in 2016 stood at 2.4 and this is projected to fall to 2.3 by 2041. Similarly, household size in Redcar and Cleveland is set on a downward trend, being 2.2 people in 2016 and projected to be 2.1 by 2041.



Meanwhile, as Figure 1 shows, Census data shows that by far most households live in properties with three bedrooms or less. It also shows that smaller dwellings (2 bedrooms or less) are less prevalent than in the region as a whole.





Vacant dwellings



The private rented sector is becoming an increasingly important provider of housing, but Valuation Office Agency data shows 1,340 rents recorded between October 2017 and September 2018 in Redcar and Cleveland. This is down from 1,410 on the 2015/16 financial year.



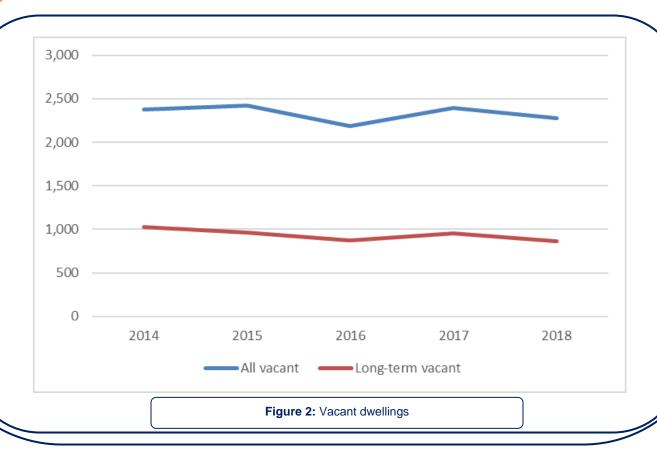
Median private rents have remained constant over the intervening period at £495 per calendar month in 2015/16 to the period ending in September 2018 in Redcar and Cleveland. Over the same period, the Bank of England base rate grew by 0.5% from 0.5% to 0.75%.



This may have impacted on demand with vacant dwellings decreasing in the district. Since 2014, there has been an overall decrease of 102 vacant properties and there were a total 2,272 vacant dwellings at October 2018. Some 865 were long-term vacant in 2018 – a downward trend.



Although MHCLG figures do not provide data on private vacant dwellings, by subtracting the social vacant figures from the total, we can calculate that there are 2,113 private vacant homes in the district in October (both owner-occupied and private rented).



If you have any queries regarding the content of the APPG briefings, please contact: Barry Turnbull, Business Intelligence Officer, 0191 5661030 or barry.turnbull@northern-consortium.org.uk